## **SET LAUFEN PRO S**

## Countertop basin 81096.7

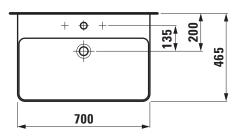


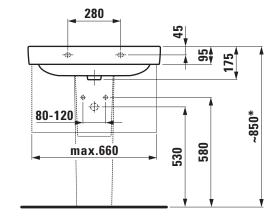


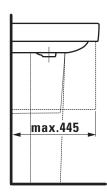
TECHNICAL DATA	
Order no.	81096.7
Certified to	EN 31
Dimensions	700 x 465 mm
Inside dimensions	
of the basin	680 x 310 mm
Specification	Charge 104 – 1 centre tap hole
Special specification	Charge 108 – 3 tap holes
	Charge 109 – without tap hole
	Charge 111 – 1 centre tap hole, without overflow
	Charge 112 - without tap holes, without overflow
	Charge 136 – 3 tap holes, distance 8 inches
	Charge 142 - without tap hole, without overflow
	and without open drain
	Charge 156 - 1 centre tap hole, without overflow
	and without open drain
	Charge 158 – 3 tap holes, without overflow
Weight	19,0 kg

Accessories excl.	Siphon cover, order no. 81996.3	
	(3 tap holes not possible)	
	Pedestal, order no. 81996.2	
Mounting acc. excl.	Mounting set M10 x 140 mm,	
	order no. 89988.2	
Colours	see colour table	
SPECIFICATION TEXT		
Countertop basin LAUFEN PRO S, sanitary ceramic		
EN 31, dimensions 700 x 465 mm, angular		
1 centre tap hole		
Special feature: overflow channel glazed		
Further options / accessories: Surface refinement LCC (only white),		
3 tap holes, without tap holes, 1 tap hole without overflow, without tap		
holes and overflow, 3 tap holes distance 8 inches, without tap holes/		
overflow and open drain, 1 tap hole/without overflow and open drain,		
3 tap holes without overflow, siphon cover, pedestal, bathtubs, furniture		
Order no. 81096.7		

TECHNICAL DRAWINGS / S 1 : 20







\* = Effective height must be fixed according to the height of the pedestal.

L众UFEN